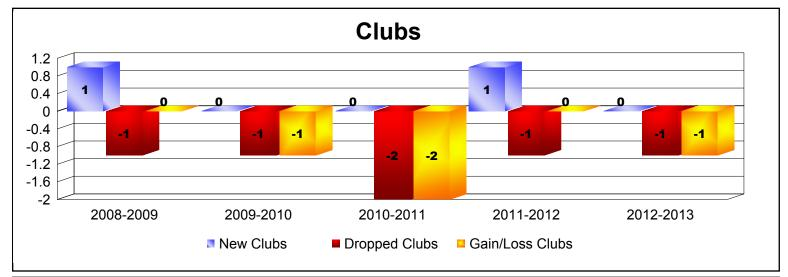
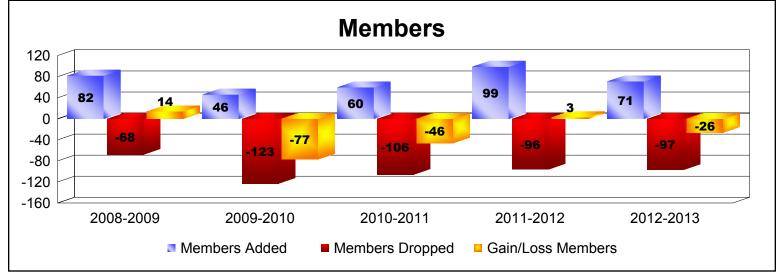
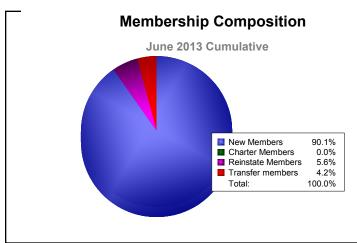
District 13 H

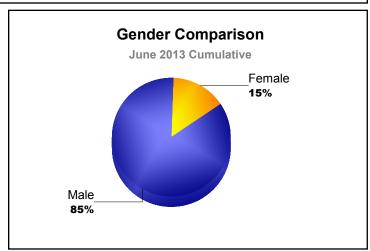
As of June 2013 Cumulative

Year	New Clubs	Dropped Clubs	Gain/ Loss Clubs	New Members	Charter Members	Reinstate Members	Transfer Members	Total Member Added	Total Members Dropped	Gain/ Loss Members
2008-2009	1	-1	0	46	34	1	1	82	-68	14
2009-2010	0	-1	-1	42	0	1	3	46	-123	-77
2010-2011	0	-2	-2	54	0	3	3	60	-106	-46
2011-2012	1	-1	0	63	28	2	6	99	-96	3
2012-2013	0	-1	-1	64	0	4	3	71	-97	-26
Average	0	-1	-1	54	12	2	3	72	-98	-26









MBR0065 Page 1 of 1 9/12/2013 11:17:42AM